

Graded Exercise Test Report

Maximal Metrics

Speed	VO2max	Heart Rate
7.0	39.8	173
mph	mL/kg/min	bpm
Ventilation	Tidal Volume	Respiratory Frequency
103	1.8	59
L/min	L	bpm

Maximal metrics values are provided at the time of VO2Max.

Ventilatory Thresholds

	VT1	VT2		
Heart Rate	124	168	bpm	
Speed	6.5	9.8	mph	
Calories	388	723	kcal/hr	
Ventilatory thresholds are transitions in breathing patterns. VT1 marks ventilation increasing faster than VO2. VT2 is the point of sustainable output.				

How Your VO2max Compares to Others



This scale shows how your VO2max compares to statistical norms for you to track changes over time.

Training Zones

	Zone 1	Zoi	ne 2	Zone 3	Zone 4	Zone 5
	Warm Up	Fat B	urning	Endurance	Vigorous	Maximal
Heart Ra		112	136			76
Calories	[kcal/hr]	350	430	69	90 7	60
Speed	[km/h]	5.8	7	9	.2 10	0.2

Training Zones are calculated using your ventilatory thresholds to accurately determine your optimal training intensities, based on your unique physiology. If your thresholds cannot be found, Training Zones are calculated based on the relationship between your VO2, heart rate, and mechanical output.

Workout Name			Athlete Name			Weight			
	Treadmill 1								150 lbs
Test Date - Amer	Test Date - America/Los_Angeles			Date of B	irth	Sex		Height	
	8/29/2023 9:38 AM					Female		68 inches	
Elapsed		Data Average	PDF Version	Notes	_			•	
	00:10:44	30s	1.7.0.0						
User Piece Size		Mask Size							
Medium Small									



Learn the Fundamentals

Maximal Oxygen Consumption

Maximal oxygen consumption (VO2max) describes the bodies' capacity to maximally uptake oxygen from the environment and use it in skeletal muscle during intense full-body exercise and is considered the gold-standard measurement for cardiorespiratory fitness.



What determines VO2max?

When oxygen enters the body it enters through the lungs, and is loaded onto red blood cells, which are then pumped by the heart to muscles where oxygen is ultimately converted to water to synthesize energy for continued muscle contraction. Therefore, VO2max is determined by the integration of all the parts necessary for transport, delivery and utilization. There are four main determinants of VO2max.



1) Pulmonary Diffusion Capacity

The ability of the lungs to uptake large volumes of air and exchange oxygen and carbon dioxide through the alveoli.

2) Cardiac Output

The ability of the heart to pump large volumes of oxygenated blood.

3) Oxygen Carrying Capacity of the Blood

The amount of oxygen that can transported to the muscle.

4) Skeletal Muscle Oxygen Extraction

The muscle's ability to uptake and utilize oxygen.



While a VO2max test does not determine which system is limiting performance, gaining an understanding of the physiology behind VO2max can help you make informed decisions for exercise prescription.

Interpret Your Workout

How Your VO2 Compares to Others

Your measured VO2max is a gold-standard. Here we compare it across the population based on age, gender, and weight. Lower VO2max is associated with an increased risk of cardiovascular disease, while higher VO2max is associated with decreases in all-cause mortality.

Good VO2max

A score of 99% means you're in the top 1% of your peers in terms of VO2max. A good VO2max correlates strongly with fitness capability and a reduction in all-cause mortality.



Poor VO2max

A score of 10% is low but it means you have plenty of room for improvement. Today is the best day to begin a new lifestyle.



Use Your Training Zones

Use these training zones to set the intensity of your regular workouts. Determining training zones from a VO2max test is much more accurate than doing so by estimation or with a fitness tracker.



Technical Details

VO2max is the maximum value of the VO2 trend after applying a 60-second moving average. The same logic applies to the displayed heart rate and intensity values.

When your ventilatory thresholds are detected, your Training Zones are optimized for you by using the thresholds to accurately identify the workloads which demarcate each zone. If your thresholds cannot be detected, Training Zones are calculated by the %VO2max method, which can be found in the ACSM Guidelines. This uses the linear relationship between your VO2, load, and heart rate.

Train Your VO2

Improve VO2max

Wherever your VO2max falls in comparison to others, the good news is that it is highly trainable. Through concerted training, VO2max can be increased by 10 - 25%. Gradual introduction to the following workouts will lead to the most maintainable and consistent progress towards increasing your fitness.

There are a few different exercise modalities that have been shown to most effectively increase VO2max; these range from relatively short (30s) intense intervals, to longer (30min) less intense intervals

Sprint Interval Training (SIT)

Exercise in Zone 5 for 30s then rest for 2-4 minutes. Repeat this 4-6 times.

High Intensity Interval Training (HIIT)

Exercise in Zone 3 or 4 for 3-5 minutes then rest for 3-5 minutes. Repeat this 3-5 times.

Medium Intensity Continuous Training (MICT)
Exercise steadily in Zone 2-3 for 20-45min.

Practical Recommendations

Of the above training modalities start with the one you have done the LEAST. Slowly introduce 1-2 VO2max workouts into your weekly routine. Days before and after VO2max workouts should be VERY EASY recovery (i.e. Zone 1-2 ONLY). Follow this training plan for 4-6 weeks, then switch out the style of VO2max workout for another every 4-6 weeks. After each 4 to 6 week phase reassess VO2max to track your progress.

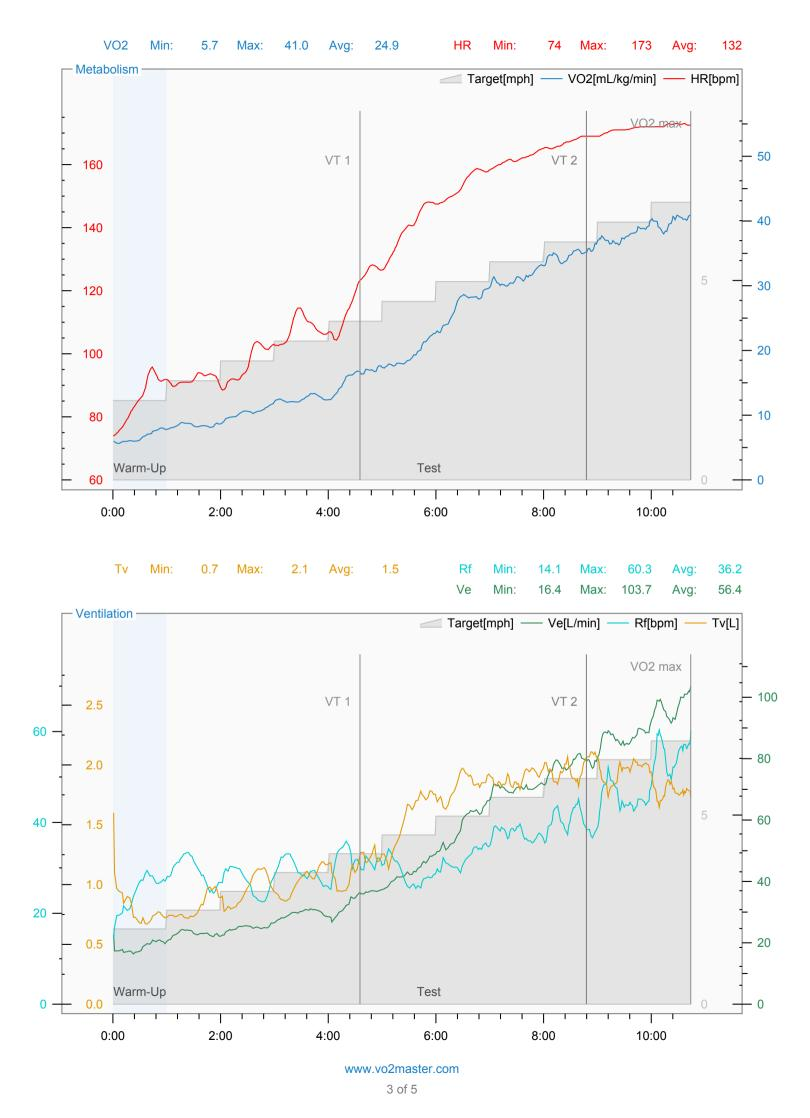
A proper training plan should also include strength training, proper warm-ups, and mobility.



Workout Guidelines

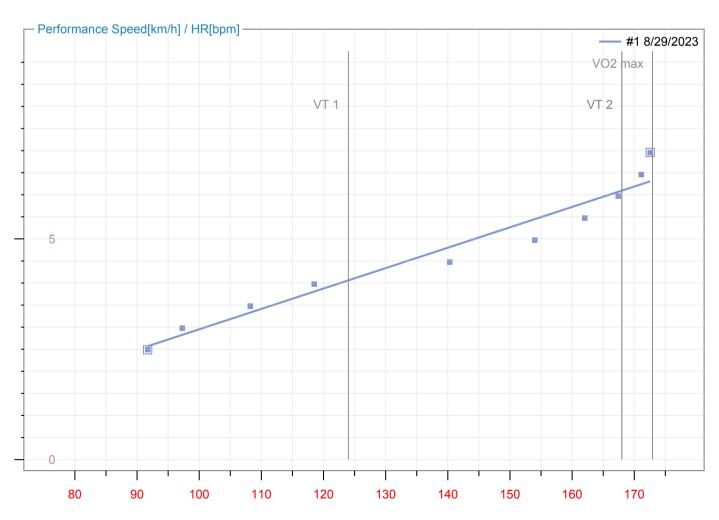
Туре	Frequency	Repetitions	Duration	Intensity	Rest	Ratio
SIT	3x per week	4 - 6	30s	All-out	4min	1:8
HIIT		3 - 5	3 - 5min	As hard as possible	3 - 5min	1:1 or 5:2
MICT		1	20 - 45min	Just over	N/A	N/A
		·	20 10111111	threshold		

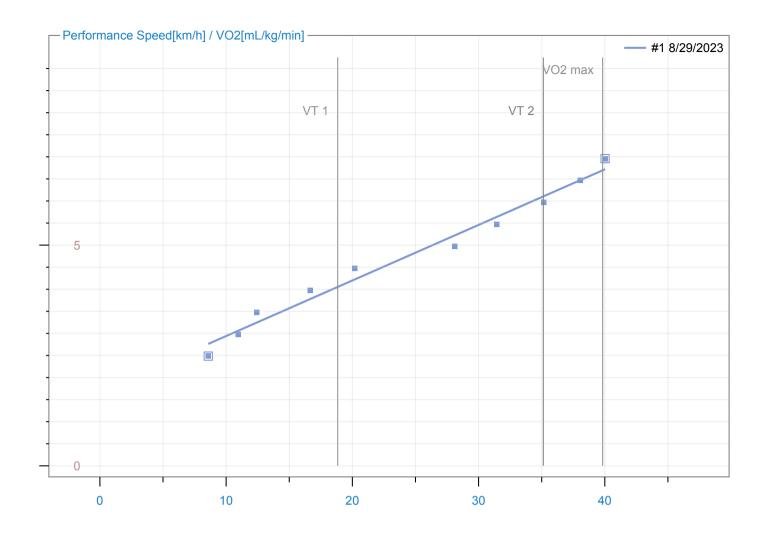




FeO2 Min: 16.9 Max: 18.7 Avg: 17.4 EqO2 Min: 24.89 Max: 45.43 Avg: 28.37







Device Information

Name	Measurement Types	Description
GeoLocation (GPS) (1 GPS Device System Provided GPS)	Dist, Elevation, Long, Lat	
Polar H10 C4907D2B (H10 7D90C4FEFF1A9EA0 FW:5.0.0 SW:3.1.1 HW:00760690.03 Polar Electro Oy)	HR, RR, HRV	
VO2 Master 3646 (1.6.0 3E0E000000043EEE FW:14 SW:34 HW:15 VO2 Master Health Sensors Inc.)	Rf, Tv, Ve, VO2, FeO2, VO2, Pressure, Temp, HUM, EqO2, Calories	